#### Dissolved solids adsorption of freshwater using synthesized bio-foam composite

Saud A. Gutub<sup>1</sup>, M. Bassyouni<sup>2,3</sup>, S. M.-S. Abdel-hamid<sup>4,5</sup>

<sup>1.</sup> Department of Civil Engineering, King Abdulaziz University, Jeddah, 21589 Saudi Arabia
<sup>2.</sup> Department of Chemical and Materials Engineering, King Abdulaziz University, Rabigh 21911 Saudi Arabia.
<sup>3.</sup> Department of Chemical Engineering, Higher Technological Institute, Tenth of Ramadan 11111 Egypt.
<sup>4.</sup> Department of Chemistry, Science and Art College, King Abdulaziz University, Rabigh, 21911 Saudi Arabia
<sup>5.</sup> Department of Chemical Engineering, Higher Technical Institute, Tenth of Ramadan, 11111 Egypt
<sup>5.</sup> Department of Chemical Engineering, Higher Technical Institute, Tenth of Ramadan, 11111 Egypt

**Abstract:** In this study, samples of freshwater from the river Nile in Egypt were collected and treated using foamed polyurethane (PU)-ground natural fiber bio-composites. This work aims to measure the effectiveness of total dissolved solids and organic contaminates removal using foamed polyurethane /ground coconut fibers, palm fibers, rice and wheat straw bio-composites. Adsorption process in addition to simulate the batch adsorption data were carried out. Effect of bioadsobent dose at contestant pH was investigated. The results of contaminates removals using bio-composites were compared with the commercial powdered activated carbon adsorbent. It is found that low removal efficiency of TDS using PU-ground rice straw bio-composite. Slight removal of total dissolved solids has been recorded using PU-ground coconut fibers and wheat straw bio-composites. PU/ground palm fibers bio-composites adsorbent shows a significant improvement in TDS removal. It is able to remove up to 37% of total dissolved solids contents. Langmuir and Freundlich models were applied using adsorption test data and evaluated. The thermal adsorption of total dissolved solids using ground palm fibers was verified using Langmuir model. [M. Bassyouni, Saud A. Gutub, S. M.-S. Abdel-hamid. **Dissolved solids adsorption of freshwater using synthesized bio-foam composite Taxonomic**. *Life Sci J* 2013;10(2):464-471] (ISSN:1097-8135). http://www.lifesciencesite.com. 69

Keywords: Bio-composites; fresh water; bioadsorbent; foam

#### 1. Introduction

In light of the rapid development of chemical, petrochemical, heavy and light industries in all over the world and the associated population rate increase as a result of that, and because potable/industrial water resources are limited, the need for water recycling to produce fresh water to meet that demand becomes vital (Ben Hamouda et al., 2011)

Freshwater could be used as a cooling medium at different stages in industries; however water contents such as heavy metals and microorganic materials often cause corrosion of pipes and low cooling efficiency, respectively (K.Z. Mohammed et al., 2012). With the increase and diversities of the industries which have high influence on the surface water pollution, there is a need to develop the adsorbents for different impurities removal from water than the commercial adsorbents (G. Vijava Lakshmi et al., 2008). Total dissolved solids are considered as one of indicators to measure the water quality specifically the fresh water streams: rivers and lakes. It is a general indicator of the presence of diverse chemical contaminants. The sources of total dissolved solids in fresh water are mainly agricultural and domestic runoff, leaching of soil contamination and industrial discharges. The most common chemicals are calcium, nitrates and phosphates. The chemicals may be few or thousands of soluble cations, anions, molecules or agglomerations (Bojic et al., 2009). Pesticides are one of the most toxic and harmful elements of TDS. Rocks and soils are natural resources of the TDS.

The most common industrial adsorbents are activated carbon and alumina, because they have high surface areas per unit weight (Issabayeva et al., 2007). Activated carbon is produced by pyrolysis of organic matters such as coconut shell, wood, and bone (Chen et al., 1996). Carbon with low polarity is typical adsorbents and is commonly used for removal of non- polar organic materials in water and wastewater treatment. The high porosity nature of the carbon provides a large surface area for contaminants to be adsorbed (Corapcioglu and Huang, 1987). The adsorption is result in the physical bond between the molecules. The molecules of the adsorbent attract other atoms/molecules at the interface. Hence, water contaminants are gathered at the surface. The attraction force between the adsorbents and adsorbates should be high to hinder the molecules dissolving in water solution. Some drawbacks of carbon adsorbents such as the high capacity of adsorption to specific adsorbates, black color of the carbon and the high cost of production led to grow the demand to search for alternative adsorbents to meet the needs. Natural plants contain cellulose,

hemicelluloses, lignin and protein (M. Bassyouni, 2012). These constituents are able to adsorb wide range of solutes, especially divalent metal cations (Aksu, 2002). Polyphenolic compounds, such as tannin and lignin which are found in the natural plants are considered to be the active sites to attract the heavy metal cations (Dakiky et al., 2002; Wang and Lin, 2010; Chantawong et al., 2003). Different types of Natural plants contents are used in the adsorption process such as coconut, rice straw, wheat straw and palm fibers (Mohan and Pittman, 2007). Coconut fibers have high lignin contents which increase the toughness, resilience and durability. Moreover fibers have high abrasion and rot (fungal and bacterial) resistance. Wheat straw contains cellulose, hemicelluloses, lignin, silica, and proteins. It contains lower silica content and higher lignin content than rice straw (Zvinowanda et al., 2009). Although the biomaterials have good advantages to be used as adsorbents, the extreme riation of pH and temperature have high influence on the biosorbent stability. Moreover their physical and morphological properties keep their applications limited specifically in packed columns. The physical and chemical resistance of the biosorbents can be improved by producing bio-composites (Alireza Kaboorani & Karl R. Englund, 2011). This will help for shaping and processing the biosrbents to be used in different applications.

Currently, there is no commercial biocomposites for water treatment. This can be mainly attributed to the low physical and chemical stability of the produced materials. (Babel and Kurniawan, 2004). The biosorbents are supported/reinforced by means of matrixes which are frequently of synthetic nature (organic or inorganic) such as polymers and minerals, or the biosorbents are crosslinked with itself, by adding adequate bonding agents. The most important aims of the study of the bio-composites is to maximize the bonding force between the matrix and dispersing phases (natural particles/fibers) at high adsorption capacity as much as possible. The bio-composites can be produced by different methods such as entrapment, neapsulation, adhesion, crosslinking, anchorage or grafting techniques (Volesky, 2003).

Polyurethane (PU) consists of a chain of organic units joined by urethane (carbamate) links. Polyurethanes are formed through polyisocyanates and polyol molecules reaction through step-growth polymerization based on exothermic reaction. Polyurethane show advantages as: the availability, easy handling, versatility such as foam, malleable and resistant bio-composites. Polyurethane has high temperature, friction and UV radiation resistance (Shaidan et al., 2011 & M. Sh. Zoromba et al., 2012).

Due to the high reactivity of the isocyanate in polyurethane. It is possible to form strong unions with a partial or totally deacetylated chitin, specifically at the contact surface of both phases during polyurethane polymerization (Cestari et al., 2004). The amount of adsorbates that can be removed by an adsorbent is a function of the characteristics, concentration and temperature (Lee et al., 2007). The characteristics of the adsorbates include: solubility, polarity, hydrocarbon saturation molecular structure and weight. Generally, the amount of material absorbed is determined as a function of the concentration at a constant temperature, which called adsorption isotherm (Shan Ho, 2006). Adsorption isotherms are developed by exposing a given amount of adsorbates in a fixed volume of liquids to varying amount of adsorbents (Malek and Farooq, 2006). In order to investigate the adsorption isotherm, two equilibrium models, Langmuir and Freundlich, were analyzed. (Sekar et al., 2004).

#### 2. Material and Methods 2.1. Raw materials

Polyol (castor oil) was purchased from A.S.O company, India . Water which is captured in natural oil was removed by heating the polyol at 105 °C for 4 h under vacuum. Polymeric diphenyl methane di-isocynate (PMDI) was obtained from Almotaheda Company, Egypt and used as received with NCO 33% wt/wt. Activated carbon was obtained from Samoral company for water and wastewater treatment, Egypt. Coconut coir fibers, palm fibers, rice and wheat straw were collected from the fields in Egypt. The collected natural fibres were ground in a ball-mill at 250 r.p.m. for 4 h.

## 2.2. Polyurethane synthesis

Distilled water was added to castor oil (4.2 % wt/wt) in presence of dispersing agent (Anfomu 5000). Polymeric di-phenyl di-isocynates (PMDI) was added to the polyol gradually at room temperature; cooling system was used to keep the temperature of the exothermic system around 30 °C. Mixing time is 20 minutes with 1000 r.p.m. speed.

## 2.3. Preparation of natural fibers

Natural fibers were collected, ground and then sieved to obtain an average grain size less than 200  $\mu$ m. Surface preparations were carried out using steam as well as dilute sodium hydroxide 5 (w/w) % to improve the surface roughness. Ground natural fibers were dried at 105 oC for two days. The treated ground natural fibers were then thoroughly rinsed in distilled water several times to remove the excess of NaOH that could otherwise continue to degrade the ground natural fibers' cell wall components. The treated ground fibers were dried immediately to equilibrium conditions in an air circulated oven at 105 °C for 24 hours before storage and use.

#### 2.4 Bio-composites

Natural fibers were sieved to maintain particle size less than  $200\mu$ m. Its weight fraction was 30%. Ground natural fibers were added to the polyurethane at the beginning of polymerization reaction with mixing rate 1000 r.p.m. The biocomposite solution with high viscosity was injected into the mould after 30 minutes of intensive stirring. **2.5 Mould** 

Aluminum mould with a Teflon layer coating was used to prepare the PU- ground natural fiber bio-composites. Figure 1 shows the items of the mould. The bio-composite product shape is hollow sphere with outside and inside diameters: 30 mm and 25 mm respectively.



Figure 1. Mould for bio-composites processing

#### 2.6 Microscopy measurements

The morphology and dimensions of the ground palm fibers and rice straw were tested using scanning electron microscopy. Samples were fractured in liquid nitogrgen. Micolayers of gold were sprayed over the fractured surface to make it conductive. Fractured surfaces of the bio-composites were examined under a scanning electron microscope (SEM), JEOL model JXA 840A (ADS+OM-Japan).

#### 2.7 Adsorption unit

To study the adsorption process of the synthesized bio-composite material; 1200 mm glass column with internal diameter 50 mm was manufactured. The column has valve every 100 mm to take samples. The column was packed with hollow spheres (30 mm diameter) of polyurethane biocompsites materials. The experimental set-up is illustrated in figure (2). Commercial activated carbon (Samoral company, Egypt) has been used in the assessment. Polypropylene feed tank was used with capacity of 10 liters. The fresh water from Nile River was collected and pumped into the packed column. Polyproylene tank with 20 L capacity was used for treated water collection. The adsorption process was carried out within contact time of 30 min at room

temperature. The TDS ions were determined at 520 nm and compared with standard and blank solutions (Dakiky, 2002). Short contact time was fixed and assigned for this work to study the possibility of applying the synthesized bio-composite adsorbents in the treatment of fresh water in industries. Treated water is supposed to be used in water cooling system. The efficiency of removal (E) of the adsorbent on TDS, is calculated by:

E (%) =  $[(C_o - C_1) / C_o] \ge 100$  where C<sub>1</sub> and C<sub>o</sub> are equilibrium TDS and initial concentration in fresh water (mg/l), respectively. The TDS sorption was investigated by varying the adsorbents concentrations from 1 to 10 g/l, at room temperature and constant pH = 7.3 through 30 min contact time.

#### 2.8 Adsorption isotherm

Langmuir and Freundlich adsorption isotherm models are widely used for fitting the data to investigate the relationship between sorbed and aqueous concentration at equilibrium. The Langmuir model assumes that the monolayer adsorption of ions takes place on a homogenous surface with no interactions among the adsorbed ions. The Langmuir model can be presented by:

$$q_e = \frac{K_L C_e}{1 + a_L C_e}$$

where  $q_e$  (mg/g) is the amount of ions adsorbed onto the unit mass of the adsorbent.  $K_L$  is the Langmuir equilibrium constant;  $C_e$  is the concentration of ionin solution , and  $\alpha_L$  is the Langmuir constant (Aksu, 2002). The constants  $K_L$  which indicates the reactivity of binding sites and  $\alpha_L$  are the characteristics of the Langmuir equation and can be determined from a linearized form of Langmuir model.

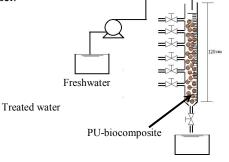


Figure 2. Adsorption unit

Langmuir isotherm can be linearized as four different types (Table 1), and simple linear regression will give different parameter estimates. The common linear forms used are Langmuir-1 and Langmuir-2. In this study, Langmuir-2 is applied.

Isotherm		Linear form	Plot
Freundlich	$\boldsymbol{q}_{e}=\boldsymbol{K}_{F}\boldsymbol{C}_{e}^{-1/n}$	$\log(q_e) = \log(K_F) + 1/n\log(C_e)$	$\log(q_e)$ vs. $\log(C_e)$
Langmuir-1	$q_e = \frac{q_m K_a C_e}{1 + K_a C_e}$	$\frac{\mathrm{C}_{\mathrm{e}}}{\mathrm{q}_{\mathrm{e}}} = \frac{1}{\mathrm{q}_{\mathrm{m}}}\mathrm{C}_{\mathrm{e}} + \frac{1}{\mathrm{K}_{\mathrm{a}}\mathrm{q}_{\mathrm{m}}}$	$\frac{C_e}{q_e}$ vs. $C_e$
Langmuir-2		$\frac{1}{q_{e}} = \left(\frac{1}{K_{a}q_{m}}\right)\frac{1}{C_{e}} + \frac{1}{q_{m}}$	$\frac{1}{q_e}$ vs. $\frac{1}{C_e}$
Langmuir-3		$\mathbf{q}_{\mathrm{e}} = \mathbf{q}_{\mathrm{m}} - \left(\frac{1}{\mathbf{K}_{\mathrm{a}}}\right) \frac{\mathbf{q}_{\mathrm{e}}}{\mathbf{C}_{\mathrm{e}}}$	$q_e vs. \frac{q_e}{C_e}$
Langmuir-4		$\frac{\mathbf{q}_{\mathrm{e}}}{\mathbf{C}_{\mathrm{e}}} = \mathbf{K}_{\mathrm{a}}\mathbf{q}_{\mathrm{m}} - \mathbf{K}_{\mathrm{a}}\mathbf{q}_{\mathrm{e}}$	$\frac{\mathbf{q}_{e}}{\mathbf{C}_{e}}$ vs. $\mathbf{q}_{e}$
Redlich-Peterson	$q_{e} = \frac{AC_{e}}{1 + BC_{e}^{g}}$	$\ln\left(A\frac{C_{e}}{q_{e}}-1\right) = g\ln\left(C_{e}\right) + \ln\left(B\right)$	$\ln\!\!\left(A\frac{C_{e}}{q_{e}}\!-\!1\right)\!vs.\ln(C_{e})\!\!\left $

Freundlich equation is an empirical equation based on adsorption on a heterogeneous surface. The equation is commonly given by:

 $q_e = aC_e^b$ where a and b are the Freundlich constants. They indicate the adsorption capacity and the adsorption intensity, respectively. To simplify the derivation of a and b, above equation can be linearized as:

#### $Logq_e = b logC_e + loga$

Therefore, the constant a and exponent b can be determined by plotting log qe versus log Ce. The Langmuir and Freundlich models were applied to describe the values derived from the adsorption of TDS by each bioadsorbent through concentration range (1-10 g/l).

The plot of (1/Ce) versus (1/qe) using Langmiure-2 were established to investigate the fitting of the experimental results. Linear plots of log ge versus log Ce using Freundlich isotherm model was also used to represent the TDS adsorption by all types of adsorbent tested.

# 3. Results and discussion

## 3.1 Efficiency of TDS removal

The dependence of TDS sorption on PUbiocomposites was studied by varying the amount of adsorbents from 1 to 10 g/l. Figure 3 shows the TDS removal efficiency for four types of bio-composites adsorbents and the activated carbon at pH=7.3 and room temperature. Removal efficiency of the adsorbents is enhanced with increasing dose. This is

can be attributed to the fact that the higher dose of adsorbents gives better probability of exchangeable sites for the ions in the water solution. Removal efficiency showed slight or no noticeable adsorption using activated carbon in 9-10g/lrange. It is supposed that after a particular concentration of adsorbent, the amount of ions attached and free remains constant even with increasing the concentration of adsorbent.

At 270 mg/l concentration of TDS, the maximum removal efficiency was found 37% for 10 grams of PU-ground palm fibers, while the maximum removal efficiency using PU-Ground rice straw, PU-Ground coconut coir and PU- Ground wheat straw were around 16%. The maximum removal using the activated carbon was 19.7% under the same operating conditions (Contact time, pH and Temperature). The high removal efficiency of palm fibers comparing to the other natural fibers can be attributed to the high contents of lignin (19% wt/wt) which has high adsorption capacity. Lignin contents in the other natural fibers are supposed to be around 6-10 wt/wt (Nabi Saheb et al, 1999).

Figure 3 shows the removal efficiency using the bicomposite adsorbents and activated carbon. It was observed that the removal efficiency of the bio-composite materials is higher than activated carbon at different doses.

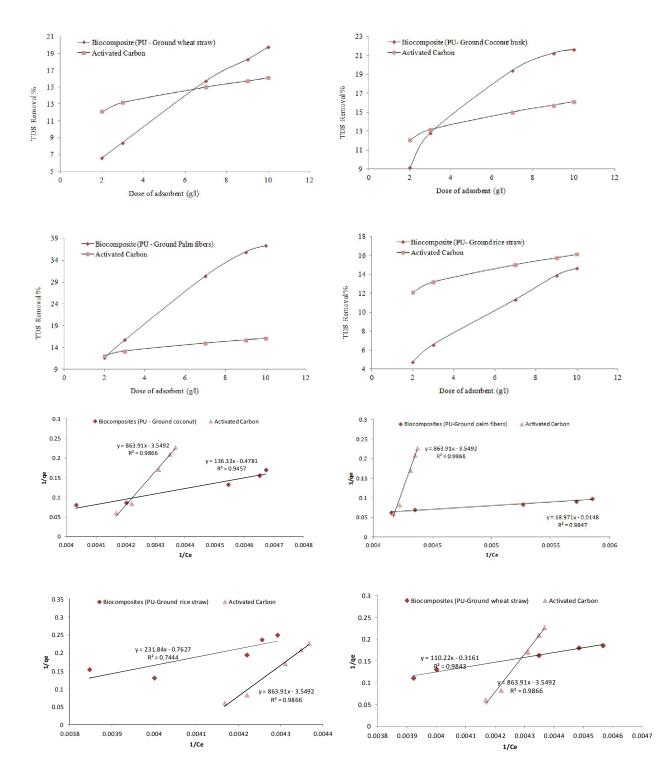


Figure 3. Effect of dose on the equilibrium removal efficiencies of TDS using activated carbon and different bioadsorbents.

PU-ground coconut husk can be used to remove up to 22% of TDS using 10 g/l. PU- Ground wheat straw records a slight improvement above 6.3 g/l with respect to activated carbon. Ground rice straw shows low TDS removal comparing with commercial activated carbon. Significant improvement in TDS removal is obtained using PU-ground palm fiber.

It is noticed that the presence of cellulose and lignin (Polyphenolic compounds play a crucial role in the TDS removal. Rice straw has the lowest lignin content (14%) comparing with coconut (39%), wheat straw (20%) and palm fibers (25%) (Amar K. Mohanty et.al., 2005). Cellulose represent around 48% and 44% in palm leave and coconut respectively.

The ability of TDS removal using PU-biocomposites can be attributed to the presence of different adsorption materials capacities in bio-composites which can assist to collect and attract more TDS molecules.

#### 3.2 Modeling and simulation of adsorption isotherm

In this study, Langumire and Freundlich models have been applied on biocomposites adsorbents involving ground (coconut husk, palm fibers, rice straw, wheat straw, and commercial activated carbon.

Fig. 4 shows the fitting of the results using Langumire and Freundlich models. It is depicted that Freundlich model has a better data fitting than Langmuir as the bio-composite former have higher correlation regression coefficient than the latter.

This can be explained due to the fact that the foam cells and bioadsorbent materials formed a heterogeneous surfaces are used in colleting and attracting the TDS ions. On the other hand, the Langumire model has better fitting results for the activated carbon adsorbent indicating to formation of TDS monolayer on the surface of activated carbon adsorbent. This can be obtained when the adsorbent has a low surface area. Therefore, only monolayer of adsorbate is gathered on the surface of the adsorbent.

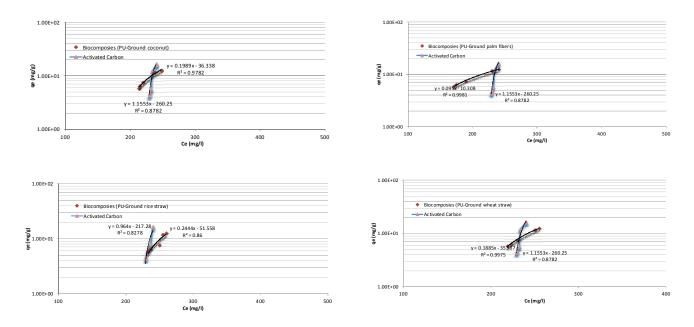



Figure 4. Isotherm models constants and correlation coefficients for adsorption of TDS from freshwater using various bio-composites adsorbents.

#### **3.3 SEM analysis**

Figure 5 shows the SEM surface analysis for the PU-biocomposites adsorbents. The foam cells and ground natural fibers including ground palm fibers (figure 5.a) and rice straw (figure 5.b) are dispersed well. It is believed that the rough surface of the ground natural fibers and the good distribution of the foam cells in the polymer assisted the biocomposite materials to adsorb the inorganic and organic substances contained in the fresh water and created strong interactions.



200 µm






Fig.5 PU- ground natural fibers biocomposites, (a) PU- Ground palm fibers. (b) PU-Ground rice straw

### Conclusion

In conclusion, it has been shown that the use polyurethane biocomposites for total dissolved solids removal in fresh water appears to be applicable, ecofriendly and with high adsorption capacity. Moreover the foamed PU- ground palm fibers showed superior adsorption capacity properties. Using agricultural waste in water treatment will assist in reduction of waste generation.

#### **Corresponding Author**

Saud A. Gutub Dean of Faculty of Engineering, King Abdulaziz University, Rabigh Saudi Arabia E-mail: sgutub@kau.edu.sa

#### References

- 1- Aksu, Z., 2002. Determination of the equilibrium, kinetic and thermodynamic parameters of the batch biosorption of nickel (II) ions onto Chlorella vulgaris. Process Biochem. 38, pp.89-99.
- 2- Alireza Kaboorani & Karl R. Englund. Water sorption and mechanical performance of preheated wood/ thermoplastic composites. Journal of composite materials, 2011 vol. 45 no. 13 1423-1433
- 3- Antonio R Cestari, Eunice F.S Vieira, Elaine C.N Lopes and Roberto G da Silva. Kinetic and equilibrium parameters of Hg(II) adsorption on

silica-dithizone. J. Colloid Interface Sci. 272, PP. 271–276.

- Babel, S. & Kurniawan, T. A., 2004. Cr (VI) 4removal from synthetic wastewater using coconut shell charcoal and commercial activated carbon modified with oxidizing agents and/or chitosan. Chemosphere, 54 (7), pp. 951-967.
- 5- Bojic, A.L. Bojic, D. & Andjelkovic, T., 2009. Removal of Cu2+ and Zn2+ from model by spontaneous reductionwastewaters coagulation process in flow conditions, Journal of Hazardous Materials, 168, pp.213-218.
- 6- Cestari, A.R. Vieira, E.F.S. Lopes, E.C.N. & Da Silva, R.G., 2004. Kinetics and equilibrium.
- 7- Chantawong, V. Harvey, N. W.& Bashkin, V. N., 2003.Comparison of Heavy Metals Adsorption by Thai Kaolin and Ballclay. Water Air Soil Pollution, 148, pp. 111-125.
- 8- Chen, J. Yiacoumi, S.& Blaydes, T. G., 1996. Equilibrium and kinetic studies of copper adsorption by activated carbon. Sep. Tech., 6, pp. 33–146.
- 9- Corapcioglu, M. O.& Huang, C. P., (1987). The adsorption of heavy metals onto hydrous activated carbon. Water Res., 21(9), pp. 1031-1044.
- 10- Dakiky, M. Khamis, A. Manassra, M. M., 2002. Selective adsorption of chromium (VI) in industrial wastewater using low-cost abundantly

available adsorbents, Adv. Environ. Res., 6 (4) (2002) 533–540.

- 11- G. Vijaya Lakshmi, N. Chitti Babu, P. V. Ravi Kumar, D. Subba Rao & P. Venkateswarlu,(2008), potential of erythrina variegata orientalisleaf powder for the removal of cobalt(ii), Chemical Engineering Communications, Volume 196, Issue 4.
- 12- Ho,Y.S., 2006. Isotherms for the sorption of lead onto peat: comparison of linear and nonlinear methods. Polish journal of environmental studies, 15(1), pp. 81-86.
- 13- Issabayeva, G. Aroua, M. K. & Sulaiman, N. M., 2007.Continuous adsorption of lead ions in a column packed with palm shell activated carbon. Journal of Hazardous materials, 155 (1-2), pp. 109-113.
- 14- K.Z. Mohammed, A. Hammdy, A. Abdelwahab, N .A. Farid. Temperature Effect on corrosion Inhibition of Carbon Steel in Formation Water by Non-ionic Inhibitor and Synergistic Influence of Halide Ions. Life Sci J 2012; 9(2):424-434.
- 15- Lee, H. Kuan,Y.C.& Chern, J.M. 2007. Equilibrium and kinetics of heavy metal ion exchange, Journal of the Chinese Institute of Chemical Engineers, 38, pp. 71–84.
- 16- M. Bassyouni, Sayed A., Sherif, M.A., Sadek and F.H., Ashour, Synthesis and characterization of Polyurethane – treated waste milled light bulbs composites, Composites Part B: Engineering, Volume 43, Issue 3, April 2012, PP1439–1444
- 17- M. Bassyouni, Taha I., Shereen M.-S. Abdelhamid and L. Steuernagel. Physico-Mechanical Properties of Chemically Treated Polypropylene Rice Straw bio-Composites Journal of Reinforced Plastics and Composites, 2012 DOI: 10.1177/0731684411436024.
- 18- M. Sh. Zoromba, M. Bassyouni and A. Dahshan" Preparation and Mechanico-Optical Properties of Ultraviolet-Curable Transparent Polyurethane Elastomer Nanocomposites" Journal of Nanotechnology in Engineering and Medicine, 2012, vol.3, 011008-1 011008-5
- 19- Malek, A. & Farooq, S., 1996. Comparison of isotherm models for hydrocarbon adsorption on

activated carbon, AIChE Journal. 42, pp. 3191–3201.

- 20- Mohan, D. & Pittman, C.U., 2007. Arsenic removal from water/wastewater using adsorbents- A critical review. Journal of Hazardous materials, 142, pp.1-53.
- 21- Nabi Saheb D., & Jog J. P. 1999. Natural Fiber Polymer Composites: A Review. Advances in polymer technology, 18, 351-363.
- 22- Sayed A.Sherif, M.A.Sadek, F.H.Ashour and M. Bassyouni "Effects of surface treatment of ground rice husk on the polyurethane based on castor oil. Polymer & Polymer composites, 17 (8), pp 467-471, 2009.
- 23- Sekar, M. Sakthi,V. & Rengaraj,S., 2004. Kinetics and equilibrium adsorption study of lead (II) onto activated carbon prepared from Coconut Shell," J. Colloid Interface Sci., 279, pp. 307.
- 24- Shaidan, N.H. Eldemerdash, U. Awad, S., 2011. Removal of Ni(II) ions from aqueous solutions using fixed-bed ion exchange column technique, Journal of the Taiwan Institute of Chemical Engineers.
- 25- Sofiane Ben Hamouda, Ali Boubakri, Quang Trong Nguyen, and Mohamed Ben Amor, 2011, PEBAX membranes for water desalination by pervaporation process, high performance polymer, 23(2) 170–173
- 26- Volesky, B., 2003. Sorption and Biosorption, BV Sorbex, Inc., 0-9732 983-0-8, Canada.
- 27- Wang, L.H. & Lin, C., 2010. The removal of heavy metal ions from spiked aqueous solutions using solid wastes-Comparison of sorption capability, Journal of the Taiwan Institute of Chemical Engineers, 41, pp. 585–590.
- 28- Yuh-Shan Ho , 2006 Polish Journal of Environmental Studies Vol. 15, No. 1 (2006), Isotherms for the Sorption of Lead onto Peat Comparison of Linear and Non-Linear Methods81-86.
- 29- Zvinowanda, C. M. Okonkwo, J. O. Shabalala, P. N.& Agyei, N. M., 2009. A novel adsorbent for heavy metal remediation in aqueous environments. International Journal of Environmental Science Technology, 6 (3), pp. 425-434.

3/25/2013