The Influence of Fermentation by Different Lactobacillus on the Free Radical Scavenging Activity of Burdock and Variations of Its Active Components

Chi-Ting Horng^{1,2}, Shih-Chiang Lee³, Rei-Chu Chang⁴, Wan-Ping Lee⁵, Feng-Lang Lin², Chin-Wen Hsu⁶, Fu-An Chen^{2,*}

 ¹ Department of Ophthalmology, Kaohsiung Armed Forces General Hospital, Kaohsiung, Taiwan, ROC
² Department of Pharmacy & Graduate Institute of Pharmaceutical Technology, Tajen University, Pingtung, Taiwan, ROC.
³ Dong Yuan Biotech Pharmaceutical Co. Ltd., Kaohsiung, Taiwan.
⁴ Department of Food Science and Technology, Tajen University, Pingtung, Taiwan, ROC
⁵ Department of Nursing, Tajen University, Pingtung, Taiwan, ROC

⁶ Department of Surgery, Kaohsiung Armed Force General Hospital, Kaohsiung, Taiwan, ROC

h56041@gmail.com

Abstract: Burdock (*Arctium lappa* L.) is a nutritious plant which is commonly cultivated in Taiwan and Japan. The purpose of this study is to explore the effect of fermentation by different lactobacillus on the free radical scavenging activity of burdock and variations of its active components. Four lactobacillus as *Lactobacillus casei subsp. casei* (Orla-Jensen) Hansen and Lessel (BCRC No.10697), *Lactobacillus delbrueckii subsp. bulgaricus* (Orla-Jensen) Weiss et al (BCRC No.10696), *Lactobacillus plantarum subsp. plantarum* (Orla-Jensen) Bergey et al (BCRC No.10069) and *Streptococcus thermophilus* (Orla-Jensen) (BCRC No.14086) were used to ferment burdock for 48 hours. The amount of lactic acid bacteria (LBA), sweetness, pH, total polyphenols and the free radical scavenging activity, using a 2,2-diphenyl-1-picrylhydrazyl (DPPH) free radical scavenging assay were measured. The result showed *Lactobacillus casei subsp. casei* (Orla-Jensen) Hansen and Lessel (BCRC No.10697) had better effect on LBA populations, total polyphenols and free radical scavenging activities compared with other three lactobacillus. This result provides important information on developing fermented burdock antioxidant dietary supplements.

[Chi-Ting Horng, Shih-Chiang Lee, Rei-Chu Chang, Wan-Ping Lee, Feng-Lang Lin, Chin-Wen Hsu, Fu-An Chen. **The influence of fermentation by different lactobacillus on the free radical scavenging activity of burdock and variations of its active components**. *Life Sci J.* 2013;10(1):306-309] (ISSN:1097-8135). http://www.lifesciencesite.com. 49

Keywords: Burdock 、 Lactobacillus 、 Fermentation 、 Free radical scavenging activity 、 Total polyphenols

1. Introduction

Burdock (*Arctium lappa* L.) has long been cultivated as a vegetable in Taiwan for dietary use¹. Burdock is also used as a folk medicine as a diuretic and antipyretic². It has become a popular health drink in Taiwan in the last decade. Several studies have reported that the root of burdock possesses various pharmaceutical activities including antibacterial activity^{3,4}, desmutagenic activity⁵, antioxidant ability⁶⁻⁹, hepatoprotective effect^{10,11}, gastroprotective activity¹⁶, sexual behavior enhancement¹⁵ and anti-inflammatory activity¹⁶, among which the gastroprotective activity, hepatoprotective efficacy, anti-inflammatory activity⁷, and antioxidant activity are associated with the free radical scavenging activity⁸.

Fermentation using yeast or lactic acid bacteria has long been applied in food industry due to its beneficial effects in flavor development, in inhibition of spoilage bacteria and pathogens, in intestinal health and other health benefits related to cancer prevention, blood cholesterols levels and immune competence, which could be resulted from the modification and/or creation of nutrient, botanically-active components and microbial metabolites ¹⁸⁻²⁰. The present study is thus to examine the influence of fermentation by different lactobacillus on the free radical scavenging activity of burdock and variations of its active components.

2. Material and Methods Material

Burdock (*Arctium lappa* L.) was obtained from the Gueilai Community Developmental Institute in Pingtung County, southern Taiwan. Lactobacillus : *Lactobacillus casei subsp. casei* (Orla-Jensen) Hansen and Lessel (BCRC No.10697), *Lactobacillus delbrueckii subsp. bulgaricus* (Orla-Jensen) Weiss et al (BCRC No.10696), *Lactobacillus plantarum subsp. plantarum* (Orla-Jensen) Bergey et al (BCRC No.10069) and *Streptococcus thermophilus* (Orla-Jensen) (BCRC No.14086) were purchased from the Bioresource Collection and Research Center (BCRC), Hsinchu, Taiwan. De Man, Rogosa, Sharpe (MRS) broth was the product of Difco (Becton, Dickinson and Company, USA). Methanol and acetone were the product of Tedia and Mallinckrodt (USA), repectively. 1,1-Diphenyl-2-picrylhydrazyl (DPPH) and gallic acid were purchased from Sigma (USA). Folin-ciocalteu reagent was purchased from Merck (Germany). All other chemicals were of analytical reagent grade.

Burdock fermentation

Six hundred grams of the root of burdock was extracted by 3 L of hot distilled water for 30 min at 100 °C. The aqueous burdock extract solution was filtered through filter paper and a filter funnel. After cooling, 100 mL of aqueous burdock extract solution was placed into a bottles and further sterilization in an autoclave. four lactobacillus strains as mentioned previously were inoculated for fermentation at 37 °C. The physicochemical property, total polyphenols content and free radical scavenging activity of burdock ferment liquid (BFL) were determined after fermentation for 48 hrs.

Physicochemical properties of BFL

Lactic acid bacteria (LBA) populations were counted using standard methods according to CNS 10890. Ten fold dilutions beginning with 1 ml of a sample were added to 9 ml of normal saline solution (0.85% NaCl) to obtain a 10^{-1} dilution. Appropriate dilutions were used for the pour plate counting of LAB. The medium used was de Man Rogosa Shape (MRS) for incubation for 48 h at 37±1°C and then counting LAB in term of CUF/mL. The pH of BFL was measured by means of a Mettler Toledo Delta 320 pН meter (Mettler-Toledo, Greifensee. Switzerland). Sugars content of BFL were determined using an Atago digital hand-held refractometer (Tokyo, Japan) in terms of °Brix. Three replicates were used for BFL sample.

Determination of total polyphenols in BFL

Total polyphenols in BFL were measured spectrophotometrically using the Folin–Ciocalteu reagent based on a colorimetric oxidation/reduction reaction^{13,21}. 1 mL of Folin–Ciocalteu reagent (diluted 10 times with water) was added to 0.2 mL of diluted aqueous acetone sample. After that, 0.8 ml of 7.5 % Na₂CO₃ was added and mixed thoroughly. The absorbance was measured at 765 nm (Hitachi, Tokyo, Japan) after 0.5 h of standing. The amount of total polyphenols was calculated as a gallic acid equivalent from the calibration curve of gallic acid standard

solutions and expressed as mg gallic acid /g BFL. All measurements were done in triplicate.

DPPH free radical scavenging activity of BFL

The free radical scavenging activity of BFL was evaluated using DPPH free radical-scavenging assay as described previously²². A stock solution (1 mg/mL) of each extract was prepared and diluted with methanol into various concentrations. An aliquot of 50 μ L of each dilution was transferred into a 96-well microplate (NUNC, Roskilde, Denmark). A working solution of DPPH (250 μ M) in methanol was freshly prepared and then an aliquot of 150 μ L was added to each well. The DPPH scavenging percentage was measured at 490 nm on an ELISA reader (ThermoLabsystems, Cheshire, UK after incubation for 0.5 h. Each dilution was performed at least in triplicate.

3. Results and discussion

In the present study, four lactobacillus strains as Lactobacillus casei subsp. casei (Orla-Jensen) Hansen and Lessel (BCRC No.10697), Lactobacillus delbrueckii subsp. bulgaricus (Orla-Jensen) Weiss et al (BCRC No.10696), Lactobacillus plantarum subsp. plantarum (Orla-Jensen) Bergey et al (BCRC No.10069) and Streptococcus thermophilus (Orla-Jensen) (BCRC No.14086) were used to ferment burdock and the effects of fermentation by different LBA on the functional ingredients and free radical scavenging activity were measured in order to find the appropriate fermentation conditions of lactobacillus. The general physicochemical properties after each of the total viable LBA count and the burdock fluid had been inoculated with the four lactobacillus. After fermentation, the amount of total viable bacterial in burdock ferment liquid (BFL) was measured and the result was 10697 > 10069 >10696 = 14086 (Fig. 1). For a probiotic product to be beneficial, it must contain at least 10⁶ CFU/mL of viable LBA according to the criteria of probiotic products in Taiwan.

Fig. 1 shows the LBA in the four lactobacillus strains after 48 hours fermentation were higher than 10^6 CFU/mL, and the colony 10697 has the largest amount of lactic acid bacteria compared to other lactobacillus strains. These results can be applied to the development of probiotic products. The pH among lactobacillus strains were between 2-5 which is similar to juice and carbonated drinks and the result was 14086>10696>10697>10069 (Fig. 2). On the sweet determination standard, higher than 15 degree is defined as highly sweetened; between 12-15 degree as defined as slightly sweet; between 8-10 degree as

defined as a bit sweet; and less than 8 degree is defined as non sweetness. There was no significantly different in measuring of sweetness among the four lactobacillus strains and the results of the four stains were all under degree 8 (Fig. 3).

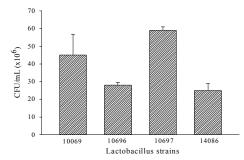


Fig. 1. Comparison of the total viable lactic acid bacteria among different fermented burdock with 48 h fermentation.

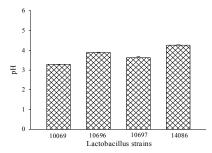
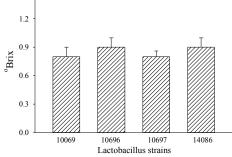


Fig. 2. Comparison of the pH among different fermented burdock with 48 h fermentation.



1.5

Fig. 3. Comparison of the sweetness among different fermented burdock with 48 h fermentation.

Burdock contains polyphenols such as chlorogenic acid, caffeic acid, isochlorogenic acid and dicaffeoylquinic acids which has been reported to have effect on anti-free radicals⁸. There are many diseases are associated with free radicals and consuming antioxidants food could reduce the incidence of the free radicals related diseases ^{23,24}. The present study is to further evaluate the functional ingredient and the free radical scavenging activity of burdock after fermentation with 14086, 10069, 10696 and 1069 strains at 37°C for 48 hours. The result of the total polyphenols showed the total polyphenols is $10697 \approx 10696 \approx 14086 > 10069$ (Fig. 4). On DPPH free-radical scavenging ability, the result showed the DPPH free-radical scavenging ability of BFL is $10697 \approx 10069 > 14086 > 10696$ (Fig. 5).

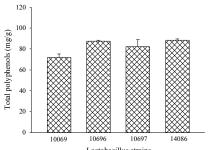


Fig. 4. Comparison of the total polypnenois among different fermented burdock with 48 h fermentation. Total polyphenols were expressed as mg gallic acid /g BFL.

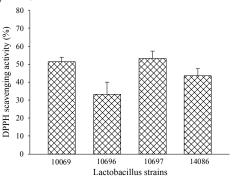


Fig. 5. Comparison of the free radical scavenging activity among different fermented burdock with 48 h fermentation.

In conclusion, the present study used four different lactobacillus to ferment burdock to explore the effect of different lactobacillus on functional ingredient and free radical scavenging activity of burdock. The overall results showed that lactobacillus 10697 strain has better effect on LBA populations, total polyphenols and free radical scavenging activities. The results can applied for developing burdock probiotic products with free radical scavenging activity.

Corresponding Author:

Fu-An Chen, Ph.D. Department of Pharmacy & Graduate Institute of Pharmaceutical Technology, Tajen University, 20 Wei-Shin Road, Yan-Pu, Pingtung, Taiwan, ROC. E-mail: <u>h56041@gmail.com</u>

References

1. Han, C. M. (1995). Cultivation management of

- Kan, W. S. (1981). Pharmaceutical Botany. National Research Institute of Chinese Medicine, Taiwan, p549.
- Chow, L. W., Wang, S. J. & Duh, P. D. (1997). Antibacterial activity of burdock. *Food Science*, 24, 195-202.
- Holetz, F.B., Pessini, G.L., Sanches, N.R., Cortez, D.A., Nakamura, C.V., Filo, B.P. (2002). Screening of some plants used in the Brazilian folk medicine for the treatment of infectious diseases. *Memórias do Instituto Oswaldo Cruz*, 97, 1027-1031.
- Morita, K., Nishijima, Y. & Kada, T. (1984). A desmutagenic factor isolated from burdock (*Arctium lappa* Linne). *Mutation Research*, 129, 25-31.
- Duh, P. D. (1998). Antioxidant activity of burdock (Arctium lappa Linne): its scavenging effect on free-radical and active oxygen. Journal of the American Oil Chemists' Society, 75, 455-461.
- Lin, C. C., Lin, J. M., Yang, J. J., Chuang, S.C. & Ujiie, T. (1996). Anti-inflammatory and radical scavenging effect of *Arctium lappa*. *The American Journal of Chinese Medicine*, 24, 127-137.
- Chen, F. A., Wu, A. B. & Chen, C. Y. (2004) The influence of different treatments on free radical scavenging activity of Burdock and the variation of its active components. *Food Chemistry*, 86, 479-484.
- Lou, Z., Wang, H., Li, J., Chen, S., Zhu, S., Ma, C., Wang, Z. (2010). Antioxidant activity and chemical composition of the fractions from burdock leaves. *Journal of Food Science*, **75**, C413-419.
- Lin, S. C., Chung, T. C., Lin, C. C., Ueng, T. H., Lin, Y. H., Lin, S. Y., et al. (2000). Hepatoprotective effects of *Arctium lappa* on carbon tetrachloride- and acetaminophen-induced liver damage. *The American Journal of Chinese Medicine*, 28, 163-173.
- Lin, S. C., Lin, C. H., Lin, C. C., Lin, Y. H., Chen, C. F., Chen, I. C., et al. (2002). Hepatoprotective effects of *Arctium lappa* Linne on liver injuries induced by chronic ethanol consumption and potentiated by carbon tetrachloride. *Journal of Biomedical Science*, 9, 401-409.
- Dos Santos, A.C., Baggio, C.H., Freitas, C.S., Lepieszynski, J., Mayer, B., Twardowschy, A., Missau, F.C., dos Santos, E.P., Pizzolatti, M.G., Marques, M.C. (2008). Gastroprotective activity of the choroform extract of the roots from Arctium lappa L. *J Pharmacy and Pharmacology*, **60**, 795-801.
- 13. Chen, F. A., Lee S.C., Chao H.R., Fu W.C., Hsu

M.C., Horng C.T., Wang C.C., Matsui, H., Agoramoorthy, G. (2009). Effects of burdock extract preparation on gastric mucosal protection. *Asian Journal of Chemistry*, **21**, 3015-3022.

- 14. Chang, TH, Liu, IM, Horng, CT, Tsai, FC, Kuo, DH, Shieh, PC, Lee, SC, Shiang, JC, Chen, F A, (2012). Beneficial effects of the burdock ferment liquid on diabetic disorders in STZ-induced diabetic rats. *Life Science Journal-Acta Zhengzhou University Overseas Edition*, 9(2): 823-831.
- 15. Cao, JF, Zhang, PY, Xu, CW, Huang, TT, Bai, YG, Chen, KS, (2012). Effect of aqueous extract of *Arctium lappa* L. (burdock) roots on the sexual behavior of male rats. 12:8. *BMC Complement. Altern. Med.*. doi:10.1186/1472-6882-12-8.
- Lee, YJ, Cho, DH, Cho, GH, Kim, JS, Kang, DG, Lee, HS (2012). *Arctium lappa* ameliorates endothelial dysfunction in rats fed with high fat/cholesterol diets. 12:116 doi:10.1186/1472-6882-12-116.
- Lu, M., Toshima, Y., Wu, X., Zhang, X., Cai, Y. (2007). Inhibitory effects of vegetable and fruit ferment liquid on tumor growth in Hepatoma-22 inoculation model. *Asia Pacific Journal of Clinical Nutrition*, 16:443-446.
- Ojokoh AO (2007) Effect of fermentation on the chemical composition of mango (*Mangifera indica* R) peels. *African Journal of Biotechnology*, 6:1979-1981.
- Sobowale AO, Olurin TO, Oyewole OB (2007). Effect of lactic acid bacteria starter culture fermentation of cassava on chemical and sensory characteristics of fufu flour. *African Journal of Biotechnology*, 6, 1954-1958.
- Bae, EA, Trinh, H.T., Rhee, Y.K., Lee, Y.C., Kim, D.H. (2008) Antiallergic effect of ginseng fermented with *Ganoderma lucidum*. Journal of Ginseng Research, 32:57-61.
- Negi, P.S., Jayaprakasha, G.K., Jena, B.S., (2003). Antioxidant and antimutagenic activities of pomegranate peel extracts. *Food Chem.*, **80**, 393-397.
- 22. Chen, F. A., Wu, A. B., Shieh, P. C., Kuo, D. H. & Hsieh, C. Y. (2006). Evaluation of antioxidant activity of *Ruellia Tuberosa. Food Chemistry*, **94**, 14-18.
- 23. Ames, B. N. (1983) Dietary carcinogens and anticarcinogens: Oxygen radicals and degenerative disease. *Sci.* 221:1256-1263.
- 24. Leong, L. P. & Shui, G. (2002) An investigation of antioxidant capacity of fruits in Singapore markets. *Food Chem.* 76:69-75.

12/10/2012